
CHOOSE YOUR CABINET STYLE MEASURE THE KITCHEN SPACE PLAN YOUR LAYOUT

GUIDE



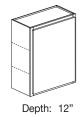
CHOOSE YOUR CABINET STYLE Full Overlay



PRODUCT LIST

Cabinet sizes shown are in stock and available for immediate purchase, but are not a complete representation of all cabinets. Please see sales associate for availability of cabinets not shown.





Wall Cabinet, Single Door

W0930, W1230, W1530,

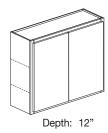
W1830, W2130

W0936, W1236, W1536,

W1836, W2136

W0942, W1242, W1542,

W1842, W2142



Wall Cabinet, Split Doors

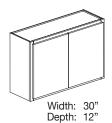
W2430, W2730, W3030

W3330, W3630, W3930

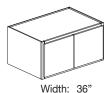
W2436, W2736, W3036 W3336, W3636, W3936

W2436, W2736, W3036

W3336, W3636, W3936



Wall Cabinet, **Split Doors** W3012 /W3015 / W3018 W3021 /W3024



Wall Refrigerator Cabinet, Split Doors

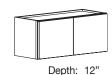
W361224 / W361524 / W361824 W362124 / W362424





Stackable Wall Cabinet Single Doors

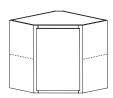
W1518, W1818 (Modified) W2118



Stackable Wall Cabinet Split Doors

W2418 /W2718 (W3018/ W3318/ W3618)





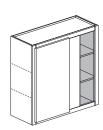
Wall Corner Angle Cabinet, Single Door

DCW2430/ DCW2436/ DCW2442

Width: 24"

Height: 30"/ 36"/ 42"

Depth: 12"



Wall Blind Corner Cabinet, Single Door

WBC2730/ WBC2736/ WBC2742

Width: 24"

Height: 30"/ 36"/ 42"

Depth: 12"



Wall 90 Degree Corner **Cabinet**

ERC2436/ERC2436/ERC2442

Width: 36"

Height: 30"/ 36"/ 42"

Depth: 24"




Stackable Wall Corner Angle Cabinet, Single Door

DCW2418

Width: 24" Height: 18"

Depth: 12"





Wall End Shelf



Wine Rack

PRODUCT LIST

Cabinet sizes shown are in stock and available for immediate purchase, but are not a complete representation of all cabinets. Please see sales associate for availability of cabinets not shown.



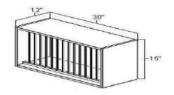




Plate Rack

Glass holder





Base Blind Corner Cabinet, Full Height Door BBC36

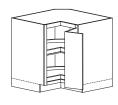
Width: 27" Height: 34 1/2" Depth: 24"



Base Blind Corner Cabinet

BBC39 / BBC42

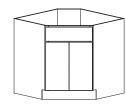
Width: 36"/39" Height: 34 1/2" Depth: 24"



Base Full Height Corner Cabinet

BHFC36, BHFC36LS

Width: 36" Height: 34 1/2" Depth: 24"



Corner Sink Base Cabinet

DCSB42

Width: 42" Height: 34 1/2" Depth: 24"





Base Cabinet Single Door

B12, B15, B18, B21

Width: 9"/12"/15"/18"/21"

Height: 34 1/2" Depth: 24"



Full Height Door Base Cabinet

BT9, B12, B15, B18, B21, B24 B27, B30, B33, B36, B39

Width: 9"- 42" Height: 34 1/2" Depth: 24"



Base Cabinet Split Doors

B24, B27, B30, B33, B36, B39, B42

Width: 24"/27"/30"/33"/36"/39"/42"

Height: 34 1/2" Depth: 24"



Base Sink Cabinet Split Doors

SB30, SB33, SB36

Width: 30"/33"/36" Height: 34 1/2" Depth: 24"



Base 3-Drawer Cabinet

3DB12, 3DB15, 3DB18, 3DB21 3DB24, 3DB27, 3DB30, 3DB33, 3DB36

Width: 12"/15"/18"/21"/24"/27"/30"/33"/36"

Height: 34 1/2" Depth: 24"



Base 2-Drawer Cabinet

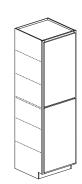
2DB30, 2DB33, 2DB36

Width: 30"/33"/36" Height: 34 1/2" Depth: 24"

PRODUCT LIST

Cabinet sizes shown are in stock and available for immediate purchase, but are not a complete representation of all cabinets. Please see sales associate for availability of cabinets not shown.





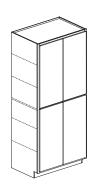
Pantry Cabinet, **Single Doors**

U188424/ U189024/ U189624

Width: 24"

Height: 84"/ 90"/ 96"

Depth: 24"

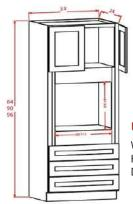


Pantry Cabinet, **Split Doors**

U248424/ U249024/ U249624 U308424/ U309024/ U309624

Width: 24/ 30" Height: 84"/ 90"/ 96"

Depth: 24"



OVEN Cabinet Split Doors

U338424/ U339024/ U339624

Width: 33"

Height: 84"/ 90"/ 96"

Depth: 24"





Vanity 3-Drawer Cabinet

3VDB12/3VDB15/3VDB18 3VDB21/3VDB24/3VDB27

Width: 12", 15", 18", 21", 24", 27"

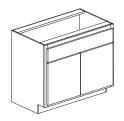
Height: 34 1/2" Depth: 21"



Vanity Sink Cabinet, **Single Door**

VS18/ VS21

Width: 18" / 21" Height: 34 1/2" Depth: 21"



Vanity Sink Cabinet, **Split Doors**

VS24/ VS27/ VS30/ VS33/ VS36

Width: 24", 27", 30", 33", 36"

Height: 34 1/2" Depth: 21"



Vanity Sink Cabinet With Drawers VSD36/ VSD42/ VSD48

Width: 24", 27", 30", 33", 36" Height: 34 1/2"

Depth: 21"



Vanity Sink **Combo Cabinet** V3021DL/ V3621DL

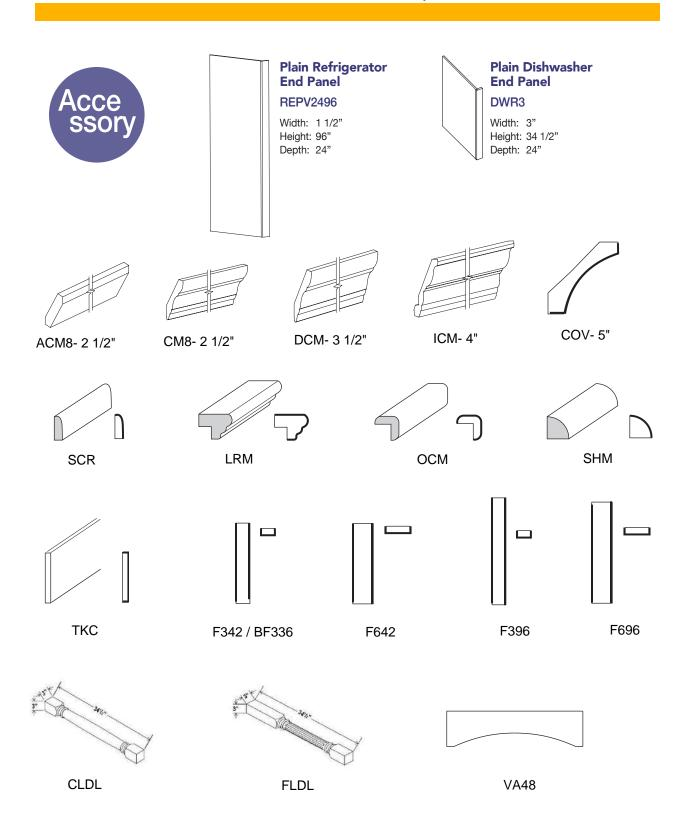
Width: 30" / 36" Height: 34 1/2" Depth: 21"



Vanity Sink Combo Cabinet V3021DR/ V3621DR

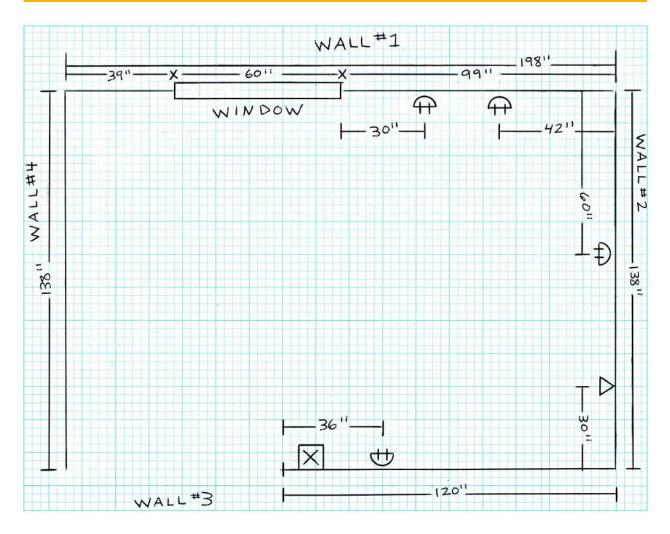
Width: 30" / 36" Height: 34 1/2" Depth: 21"

Cabinet sizes shown are in stock and available for immediate purchase, but are not a complete representation of all cabinets. Please see sales associate for availability of cabinets not shown.



.....Much more items than listed, please check with us!

MEASURE THE KITCHEN SPACE



It's important to take your time and make sure your measurements are correct as this will form the foundation of all your planning. To get started, you'll need a tape measure, pencil and grid paper.

- Start from the left corner of the wall and head in a clockwise direction. Measure from one edge of the wall to the other, skipping over any windows, fixtures and appliances. Label each wall "Wall 1", "Wall 2", etc. and record the dimensions in inches.
- Once the wall measurements have been recorded, measure all windows and doors, from one outside trim edge to the other outside trim edge and record your measurements on the floor plan.
- 3. Next, indicate vents, pipes or other obstructions that cannot be moved. Then, record all appliances power sources, water supply, electrical outlets and light switches. Mark the location and center point of all your permanent fixtures.
- 4. Write down vertical measurements, from floor to the windowsill, from windowsill to the top of the window, and from the top of the window to the ceiling. If you have a dropped ceiling or bulk heads, make sure to include those measurements as well.

	width	height	depth
Fridge			
Range			
Dishwasher			
Sink			
Microwave			

PLAN YOUR LAYOUT

